

# SANSKAR SCHOOL GRADE-1



#### **ASSIGNMENT -24**

Date: 6th July 2020 (Monday)

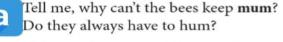
### **ENGLISH:**

Read and recite the poem(page 24) from book.



# Animal Sounds Ip

What kind of sounds do animals make? Do you like them? Read this poem about the sounds different animals make.



Tell me, why does the kitten softly purr? Why does she like it when you **stroke** her fur?

Tell me, why does the **naughty** dog bark? Does he want to jump and play in the park?

Tell me, why does the lion roar?

Does he know he sounds like a loud **snore**?

Tell me, why does the little mouse squeak? Is it because he is trying to speak?











mum: (here) quiet

stroke: to move your hand gently over something

naughty: someone who behaves badly

snore: to breathe noisily when you are asleep

# MATHS:

Task - Do page 19 and 51 in book.

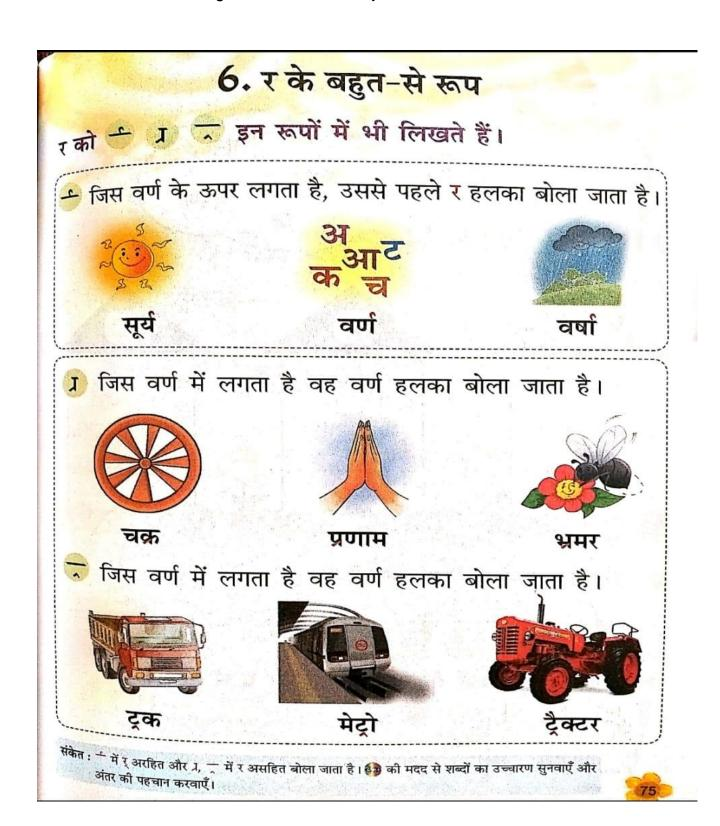
AFTER, BI		etween the trees.			
1 92 m	3	34 95			
Write the n	umber tha	at comes			
after 3	after 5 between 2 and 4				
before 7	1	pefore 9	b	etween 5 a	nd 7
Write the r	number			•••••	
after		_betw	reen	before	
Ť	8	3 4	5	6	5
8		7	9	4	
5		1	3	8	
1		5	7	7	
3		6	8	3	
6		4	6	9	
4		2	4	5	
					6

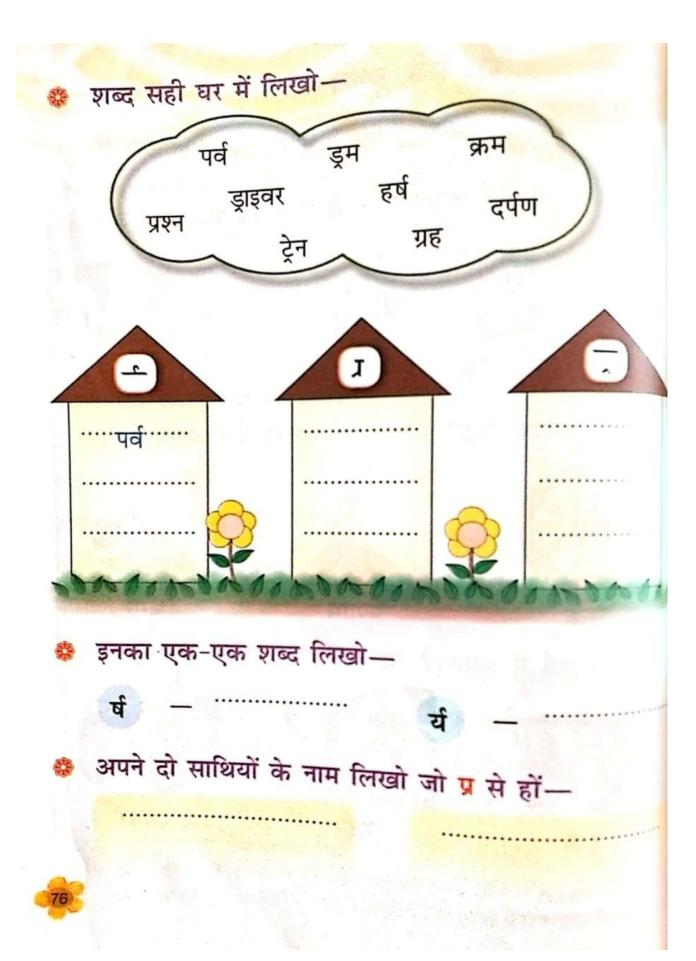
#### BEFORE, AFTER, BETWEEN 11 is before 12. 11 is after 10. 11 is between 10 and 12. Look at the number strip and write the numbers. Before After Between-

## HINDI:

Hindi-Watch the video on Ref and Paden <a href="https://youtu.be/mcTWgyepO1U">https://youtu.be/mcTWgyepO1U</a>

Task - Read and do Page 75 and 76 in Gunjan Pathmala





## <u>U.O.l</u> :

UOI-Watch the video on parts of house.

https://youtu.be/nN\_eDcwpcCQ


Task-Find out and write names of different parts(rooms) of your house in notebook.

#### **G.K.**:

Watch the video carefully.

https://youtu.be/r\_Fnk7dGq8U

Task- Write the names of animal homes (from the help box) in notebook.



## MUSIC:

## https://youtu.be/8TpLquLloiE

- 1.Listen to the song and practice it.
- 2. Try to draw the 3/4 music instruments you saw during virtual trip to the studio, name it, you may also color it.